Macrican Dream * HOME COLLECTION *



Mmerican Dream * HOME COLLECTION *

Building a new home on land that you've chosen, and with the style and features you've always wanted, can be a very gratifying experience.

After all – building a home just the way you'd like it – is a major expression of your ideas and vision.

Your new home should start with a great plan. Our American Dream catalog includes many of our most current and best designs. All of the plans can be personalized with your choice of special features and finishes or modified to embrace your own design concepts.

Whether your need is for a small and cozy cottage or for a grand, sprawling design, you've come to the right place. Our American Dream plans offer great exterior curb appeal and carefully planned interiors for lasting comfort and enjoyment.

Thank you for considering a Ritz Craft Custom Home. We look forward to making your new home the next and most important house we build.









ABOUT THIS BROCHURE:



Plan pages with this symbol are designated as RANCH PLANS and include a 7/12 pitch roof. An optional 7/12 pitch attic storage truss with a pull-down stair is available.



Plan pages with this symbol indicate RANCH PLANS that include a 7/12 (non-attic) roof that can be upgraded through purchase of the **BONUS** RANCH OPTION to include a stair to a site-finished upper level and a 9/12 pitch roof.



Plan pages with this symbol indicate BONUS RANCH PLANS that include the stair to the (site-finished) upper level and higher roof pitch.

- All homes can be built for full basement or crawl space foundation.
- Site-finished upper level areas in Bonus Ranch Plans are suggested layouts only. Discuss details with your selected Ritz Craft homebuilder.
- Baths that show a 48" shower (only) are listed as 3/4 Bath. Baths shown with a 60" shower or combination tub/shower are listed as Full Bath.





Attractive and affordable



Shown with site-built porch.



GALA I A & II A RANCH PLAN

Functional and family-friendly



Gala II A shown with site-built porch.

GALA II A

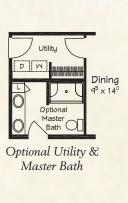
1436 sq. ft. Living Area

- 3 Bedrooms
- Full Bath
- 3/4 Bath

GALA I A

1316 sq. ft. Living Area

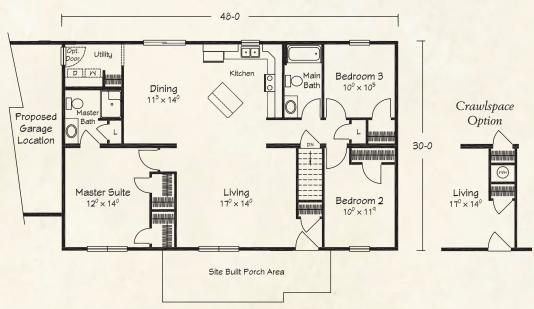
- 3 Bedrooms
- Full Bath
- 3/4 Bath



Crawlspace Option

Bedroom 3/Den

 $10^8 \times 11^4$



The GALA III A & IV A

RANCH PLAN



Wide open floor plans



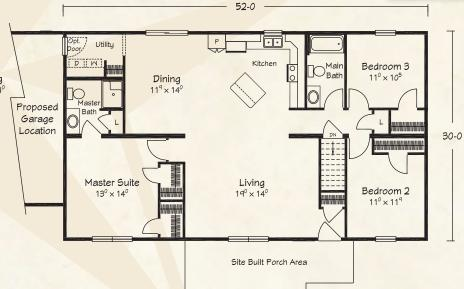
Gala IV A shown with site-built front porch.

Optional Utility & Master Bath





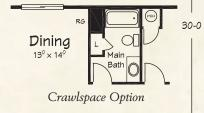
Option



GALA III A

1556 sq. ft. Living Area

- 3 Bedrooms
- Full Bath
- 3/4 Bath



GALA IV A

1675 sq. ft. Living Area

- 3 Bedrooms
- 2 Full Baths

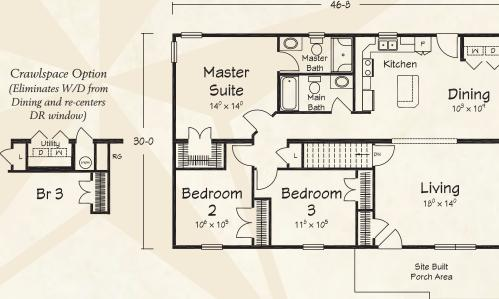


Ritz-Craft **CUSTOM HOMES**

The JILLIAN III & IV RANCH PLAN

=

Comfy and cute!



JILLIAN III

1396 sq. ft. Living Area

- 3 Bedrooms
- 2 Full Baths



Jillian III shown with site-built porch.

JILLIAN IV

1567 sq. ft. Living Area

- 3 Bedrooms
- 2 Full Baths

Crawlspace Option

(Eliminates W/D from

Dining and re-centers

DR window)






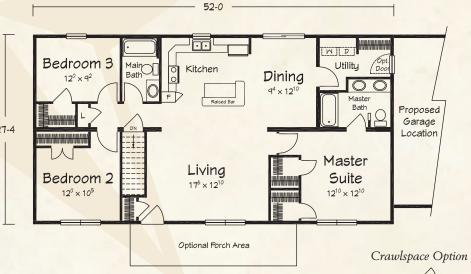
The NIAGARA II & III RANCH PLAN

Spacious, open floor plans



Shown with optional saddle roof/porch package.





NIAGARA II

1420 sq. ft. Living Area

- 3 Bedrooms
- 2 Full Baths



Br 2

NIAGARA III

1622 sq. ft. Living Area

- 3 Bedrooms
- 2 Full Baths

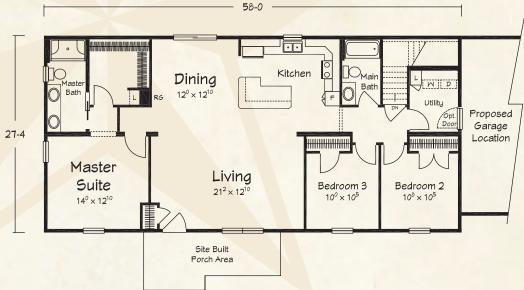


CUSTOM HOMES

The FAIRCHILD II & III

RANCH PLAN

Open and spacious floor plan



FAIRCHILD II

1585 sq. ft. Living Area

- 3 Bedrooms
- 2 Full Baths



Shown with site-built porch.

FAIRCHILD III

1735 sq. ft. Living Area

- 3 Bedrooms
- 2 Full Baths

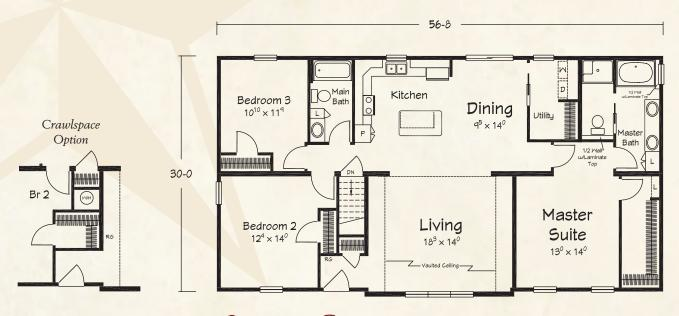


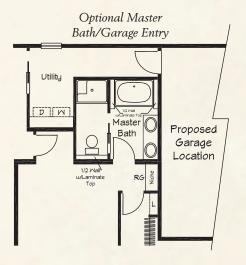
JACOBS CREEK RANCH PLAN

Dramatic vaulted living area!



Shown with site-built porch.





JACOBS CREEK

1687 sq. ft. Living Area

- 3 Bedrooms
- 2 Full Baths



The MARYVILLE III

RANCH PLAN

Charming exterior with spacious interior



Optional Bonus Ranch plan shown.

Knee Wall

MARYVILLE III

Bonus Ranch Option adds

880 sq. ft. Upper Level

Please note: A dropped header beam replacing the flush ceiling area between the LR/Kit/Dining areas will be required to provide support for the upper level bonus area. Your Ritz Craft builder can verify requirements for your area.

• 3 Bedrooms

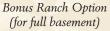
• 2 Baths

The ANGELA II RANCH PLAN

A large home for smaller lots



Ranch plan shown.





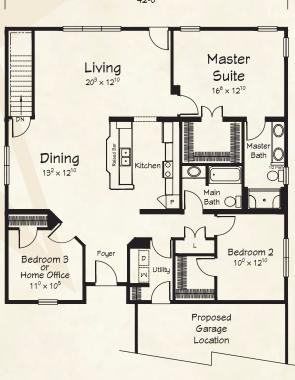
For Crawlspace Bonus Ranch, the area under stairs converts to Storage Space



ANGELA II

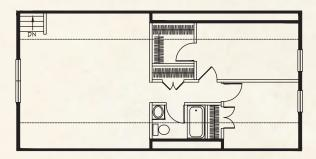
1726 sq. ft. Living Area

- 2-3 Bedrooms
- 2 Full Baths



Crawlspace Option (Non-bonus crawl space plan eliminates

stairwell from LR and re-centers LR window)



ANGELA II Bonus Ranch Option adds 864 sq. ft. Upper Level



The AUDREY II

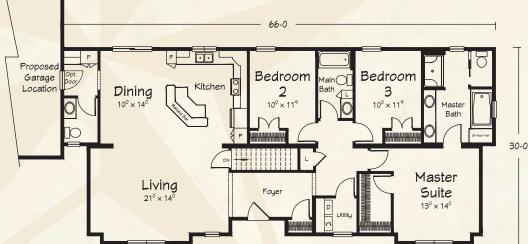
RANCH PLAN

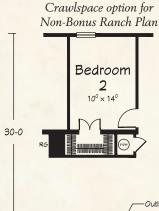


Classy, large ranch plan

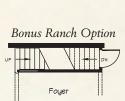


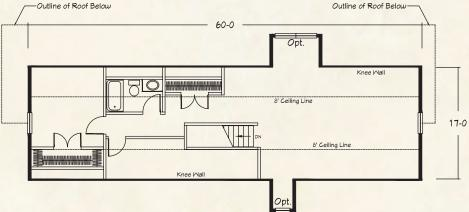
Ranch plan shown.











AUDREY II

1822 sq. ft. Living Area

- 3 Bedrooms
- 2½ Baths

AUDREY II

Bonus Ranch Option adds 1152 sq. ft. Upper Level

Please note: A dropped header beam replacing the flush ceiling area between the LR/Kit/Dining areas will be required to provide support for the upper level bonus area. Your Ritz Craft builder can verify requirements for your area.

The WATERBURY II

RANCH PLAN

Chef's kitchen, elegant master suite



Optional Bonus Ranch shown with site-built porch.



Non-Bonus Ranch Plan Bedroom Living $12^{\circ} \times 14^{10}$

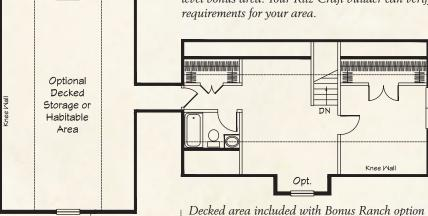
Crawlspace option for

Bonus Ranch Option Br 2

WATERBURY II

Bonus Ranch Option adds 595 sq. ft. Upper Level

Please note: A dropped header beam replacing the flush ceiling area between the LR/Kit/Dining areas will be required to provide support for the upper level bonus area. Your Ritz Craft builder can verify



WATERBURY II

1980 sq. ft. Living Area

- 3 Bedrooms
- 2½ Baths

The SHELTON CREEK

RANCH PLAN

Dream kitchen, dreamy closets



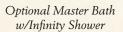
SHELTON CREEK

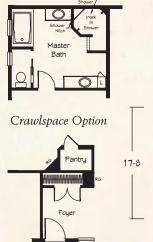
2009 sq. ft. Living Area

- 3 Bedrooms
- 2 Full Baths

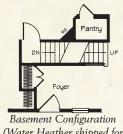


Ranch plan shown with site-built porch

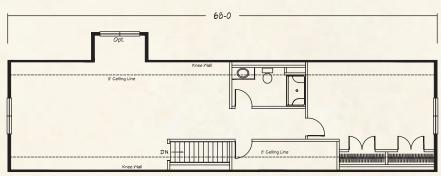




Bonus Ranch Option



(Water Heather shipped for basement installation)



SHELTON CREEK

Bonus Ranch Option adds 1202 sq. ft. Upper Level

Please note: A dropped header beam replacing the flush ceiling area between the LR/Kit/Dining areas will be required to provide support for the upper level bonus area. Your Ritz Craft builder can verify requirements for your area.

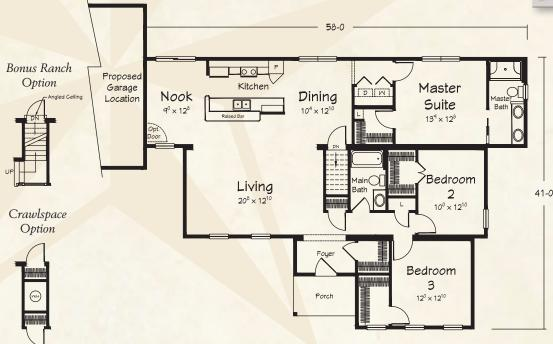
The ANNIVERSARY IV

RANCH PLAN



Classic Arts & Crafts style





ANNIVERSARY IV

1750 sq. ft. Living Area

• 3 Bedrooms

• 2 Full Baths

Optional Master Bath

w/Mini-Infinity Shower (Reduces Master BR to $12^{0} \times 12^{8}$)

Optiona **ANNIVERSARY IV**

Bonus Ranch Option adds 686 sq. ft. Upper Level

*Additional 175 sq. ft. available

Please note: A dropped header beam replacing the flush ceiling area between the LR/Kit/Dining areas will be required to provide support

for the upper level bonus area. Your Ritz Craft builder can verify requirements for your area.



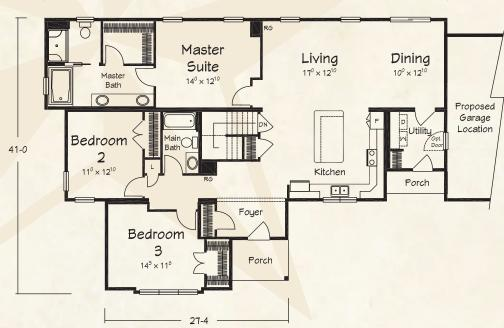
The HORIZON

RANCH PLAN

A casual and elegant open plan

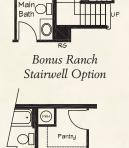


Optional Bonus Ranch shown.



60-0

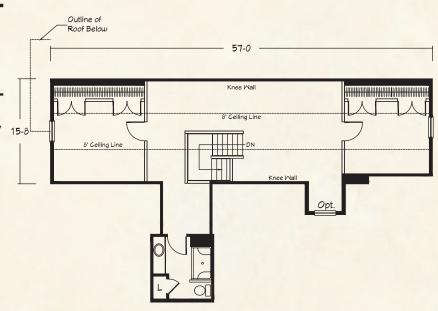




FOFO

Claw-foot tub





HORIZON

Bonus Ranch Option adds 1064 sq. ft. Upper Level

Please note: A dropped header beam replacing the flush ceiling area between the LR/Kit/Dining areas may be required to provide support for the upper level bonus area. Your Ritz Craft builder can verify requirements for your area.

HORIZON

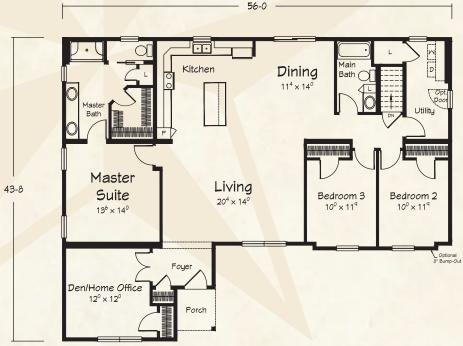
1864 sq. ft. Living Area

- 3 Bedrooms
- 2 Full Baths

TRIPLE CROWN

RANCH PLAN

Elegant master suite, great home office




TRIPLE CROWN

1949 sq. ft. Living Area

- 3-4 Bedrooms
- 2 Full Baths

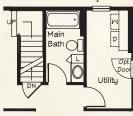


Ranch plan shown.

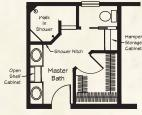


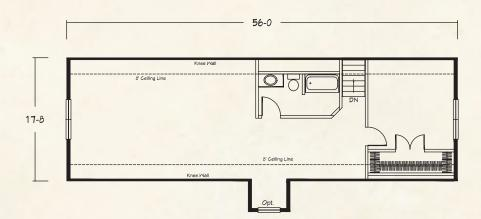


Bonus Ranch Option



Optional Master Bath w/Infinity Shower & Custom Vanities





TRIPLE CROWN

Bonus Ranch Option adds

989 sq. ft. Upper Level

Please note: A dropped header beam replacing the flush ceiling area between the LR/Kit/Dining areas will be required to provide support for the upper level bonus area. Your Ritz Craft builder can verify requirements for your area.



The ABIGAIL II



RANCH PLAN

Great open plan with nicely connected family areas



Optional Bonus Ranch shown.

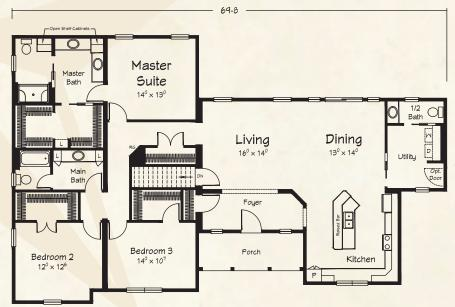


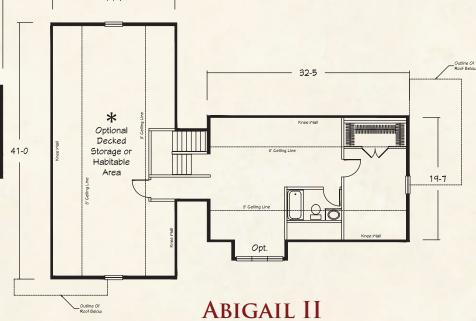
Crawlspace Option



Bonus Ranch Option







ABIGAIL II

2197 sq. ft. Living Area

- 3 Bedrooms
- 2½ Baths

Bonus Ranch Option adds 656 sq. ft. Upper Level

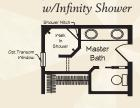
* Additional 802 sq. ft. available

The BERRYVILLE II RANCH PLAN

Estate style ranch



Ranch plan shown with site-built porch.

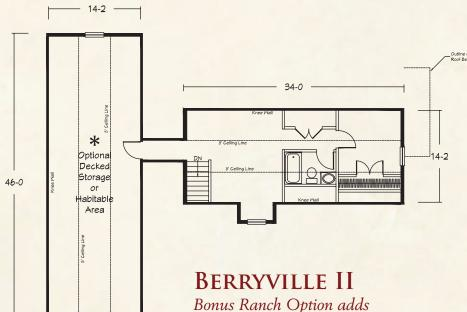


Optional Master Bath

Crawlspace Option







504 sq. ft. Upper Level

* Additional 682 sq. ft. available

• 4 Bedrooms

• 2½ Baths

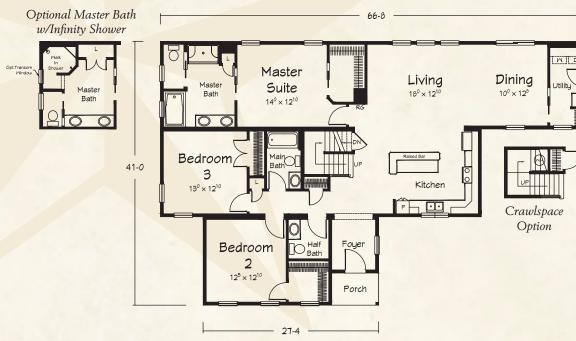
The JOANNA II **BONUS RANCH PLAN**

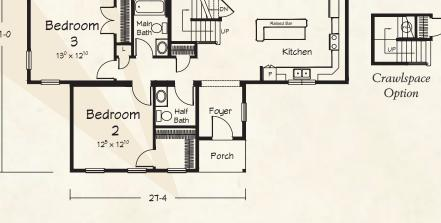
Large plan with room to grow

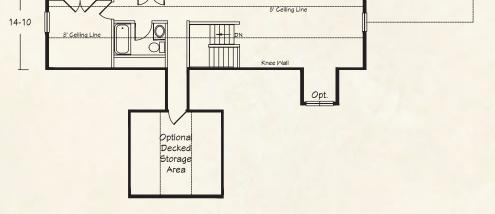


50-0

Shown with optional 12/12 pitch roof--standard roof is 9/12 for this plan.







JOANNA II

1934 sq. ft. First Floor Living Area

- 3 Bedrooms
- 2½ Baths

JOANNA II

745 sq. ft. Proposed Upper Level

Please note: A dropped header beam replacing the flush ceiling area between the LR/Kit/Dining areas will be required to provide support for the upper level bonus area. Your Ritz Craft builder can verify requirements for your area.

Roof Below

The MACY II

#

BONUS RANCH PLAN #

Great room plan – great for entertaining



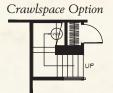


2026 sq. ft. First Floor Living Area

- 3 Bedrooms
- 21/2 Baths

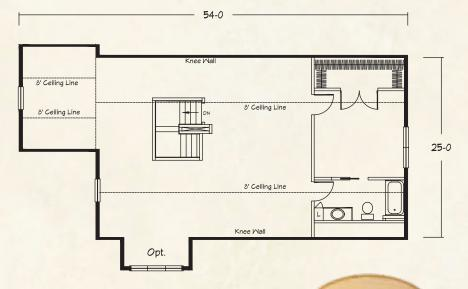


Shown with standard "tri-mod 7/12" roof. Optional 9/12 pitch available.



MACY II

1270 sq. ft. Proposed Upper Level



The MINT HILL II

#

BONUS RANCH PLAN

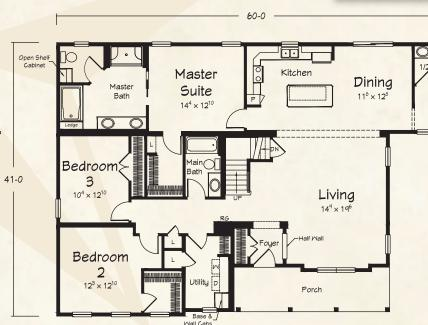
Inviting front porch, comfortable floor plan



Shown with standard "tri-mod 7/12" roof. Optional 9/12 pitch available.

Optional Master Bath w/Infinity Shower Opt Transom Window7 Open Shelf Cabinet Open

Crawlspace Option



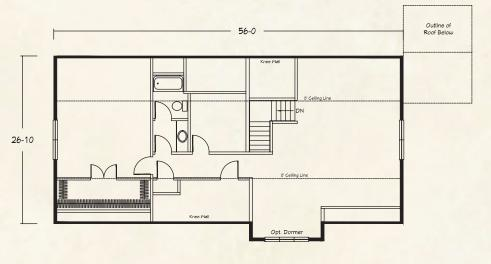
MINT HILL II

2022 sq. ft. First Floor Living Area

- 3 Bedrooms
- 2½ Baths

MINT HILL II

1505 sq. ft. Proposed Upper Level



The DANIELLE II **BONUS RANCH PLAN**

#

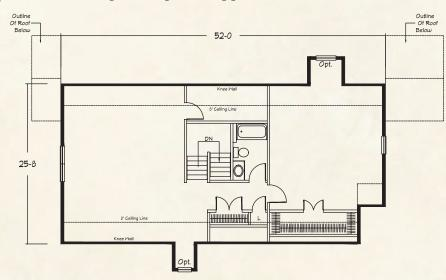
Four bedroom plan with Chef's kitchen



Shown with optional 9/12 pitch roof--standard roof for this plan is "tri-mod 7/12". 66-0

DANIELLE II

1330 sq. ft. Proposed Upper Level





DANIELLE II

2300 sq. ft. First Floor Living Area

- 4 Bedrooms

Optional

Home

The ASHLEE II

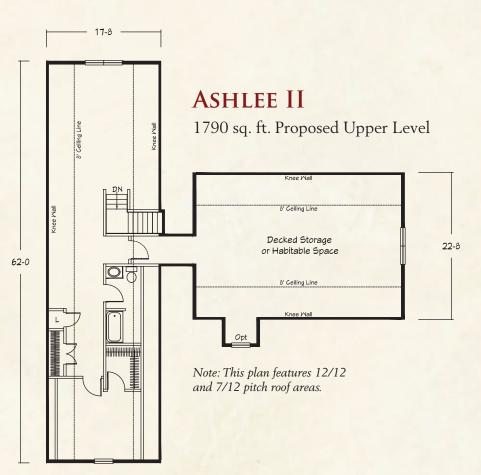
BONUS RANCH PLAN

##

Large plan with great expansion possibilities







##

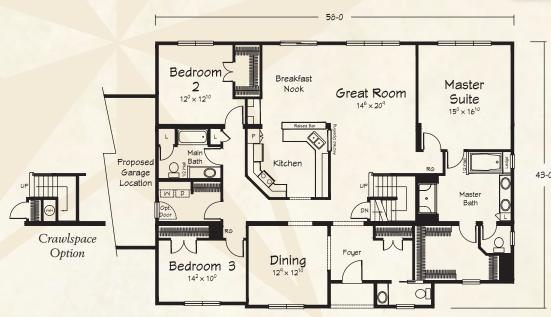
The SAMANTHA

BONUS RANCH PLAN

Fabulous for entertaining, fantastic master suite



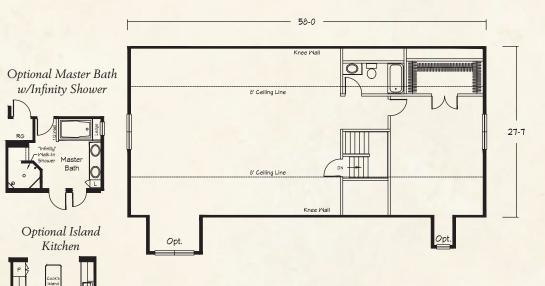
Shown with optional 9/12 pitch roof--standard roof for this plan is "tri-mod 7/12".



SAMANTHA

2412 sq. ft. First Floor Living Area

- 3 Bedrooms
- 2½ Baths



SAMANTHA

Kitchen

(Includes prep for cook-top/

wall oven)

1602 sq. ft. Proposed Upper Level



OAKDALE II BONUS RANCH PLAN

Stat

Stately

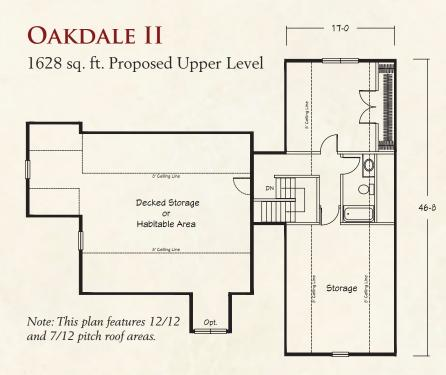




OAKDALE II

2557 sq. ft. First Floor Living Area

- 3 Bedrooms
- 2½ Baths



ABOUT RITZ-CRAFT CUSTOM HOMES

Founded in 1954, and still family owned and operated, Ritz-Craft specializes in "system built homes" that are custom built off-site in one of five climate controlled facilities. The components are then transported to the site, installed on the foundation and completed by your selected Ritz-Craft builder.

Ritz-Craft home plans offer wide variety and are designed to embrace each region's architecture while offering many aesthetically pleasing and functional features. Building your new home with Ritz-Craft's custom designed modules offers many advantages over conventional "stick by stick" site assembly. Our precision construction methods take place under roof in well lighted, climate controlled and efficient workstations that allow high quality and high efficiency. In fact, our quality assurance process includes code compliance inspections by a state licensed third party agency and over twenty-five key inspection checkpoints monitored by our in-house Quality Assurance Team. Ritz-Craft also utilizes many Green Friendly materials and processes to save energy, recycle materials, and to manage waste in an environmentally responsible manner.

When you choose Ritz-Craft, you're selecting an experienced company with a commitment to quality and to the future. We have grown from a modest one-plant operation into a thriving enterprise with over one million square feet of climate controlled production space in five

modern, highly mechanized plants. Some people ask if our homes are built as well as a site built home....and our proud reply is "yes, --- as well, and in many respects, better." We say that with confidence knowing our process simply cannot be matched with in-field home building methods.

We're proud of our custom built single story, Cape Cod style, and two story homes and we sincerely thank you for considering Ritz-Craft for your next home.



Paul D. John, President/CEO Eric John, Vice President













RITZ-CRAFT FAMILY OF COMPANIES

Our family of companies also includes Ritz-Trans, Legacy Crafted Cabinets and Legacy Building Products.









YOUR APPROVED RITZ-CRAFT HOMEBUILDER:





