Mmerican (D) ream HOME COLLECTION *



Mmerican Dream * HOME COLLECTION *

Building a new home on land that you've chosen, and with the style and features you've always wanted, can be a very gratifying experience.

After all – building a home just the way you'd like it – is a major expression of your ideas and vision.

Your new home should start with a great plan. Our American Dream catalog includes many of our most current and best designs. All of the plans can be personalized with your choice of special features and finishes or modified to embrace your own design concepts.

Whether your need is for a small and cozy cottage or for a grand, sprawling design, you've come to the right place. Our American Dream plans offer great exterior curb appeal and carefully planned interiors for lasting comfort and enjoyment.

Thank you for considering a Ritz Craft Custom Home. We look forward to making your new home the next and most important house we build.









ABOUT THIS BROCHURE:



Plan pages with this symbol are designated as CAPE COD PLANS and include a 12/12 pitch roof (unless otherwise noted) and stairs to a site finished upper level.



Plans with this symbol are TWO STORY PLANS which include a 7/12 pitch roof (unless otherwise noted) and finished second floor areas.

- All homes can be built for full basement or crawl space foundation.
- Site-finished upper level areas are suggested layouts only. Discuss details with your selected Ritz Craft homebuilder.
- Upper level square footage shown is approximate and can vary based on regional roof load requirements.
- Baths that show a 48" shower (only) are listed as 3/4 Bath. Baths shown with a 60" shower or combination tub/shower are listed as Full Bath.
- All roof dormers are optional unless otherwise noted on plan.

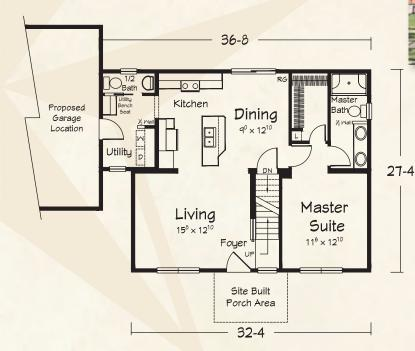


The NEW LONDON II



CAPE COD PLAN

Cute, charming and functional





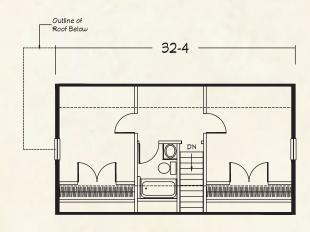
948 sq. ft. Living Area

- 1 Bedroom
- 11/2 Baths



Shown with site built porch

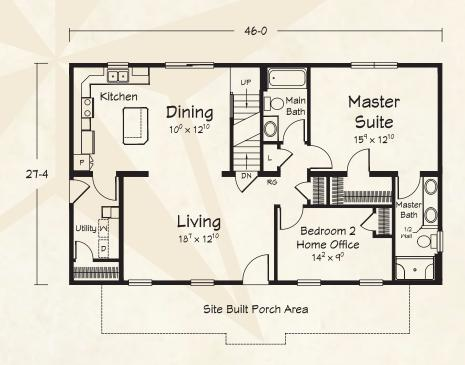
NEW LONDON II







Secondary bedroom can convert from nursery to home office



JAEYLYN II

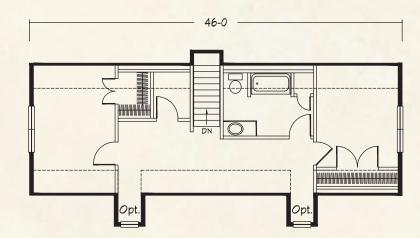
1257 sq. ft. Living Area

- 2 Bedrooms
- 2 Full Baths



Shown with site built porch

JAELYN II



The ANNABELLE II



Suite

 $14^{\circ} \times 15^{\circ}$

Craftsman style plan for smaller homesites



Site Built Porch Area



1437 sq. ft. Living Area

• 1½ Baths

44-0 Shed Dormer Standard With This Plan

ANNABELLE II





The MISTY HARBOR II

CAPE COD PLAN



Classic family plan

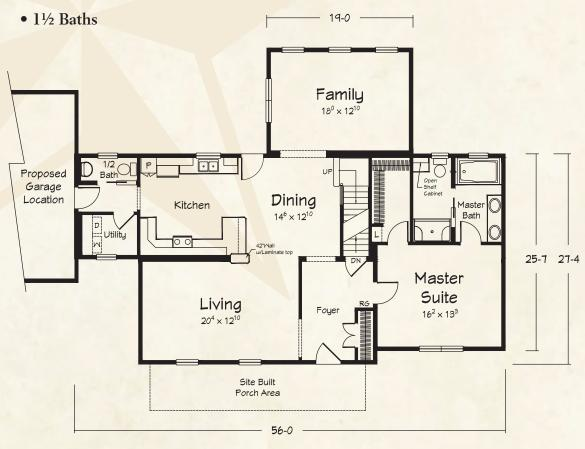
MISTY HARBOR II

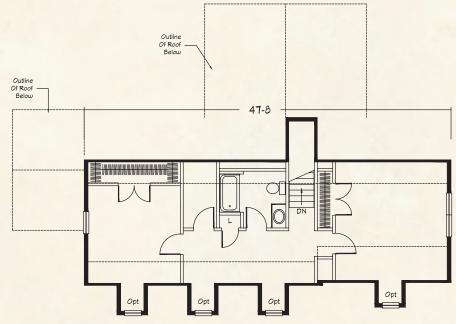
1647 sq. ft. Living Area

• 1 Bedroom



Shown with site built porch





MISTY HARBOR II

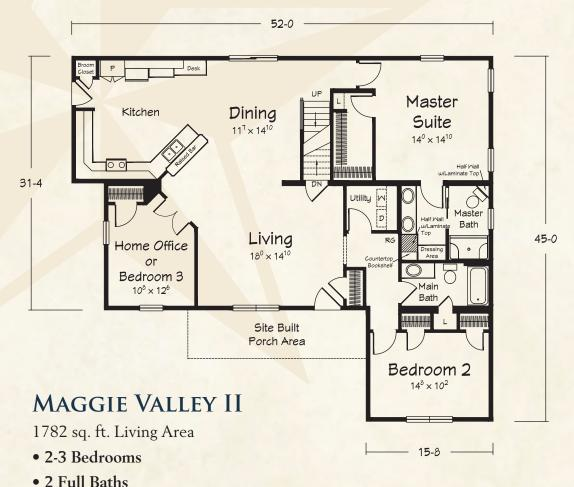




The MAGGIE VALLEY II

CAPE COD PLAN

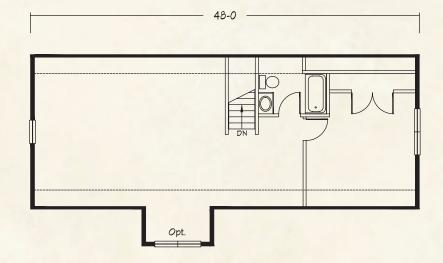
Charming exterior – wide open interior





Shown with site built porch

MAGGIE VALLEY II







The SMITHVILLE II



An expandable family plan

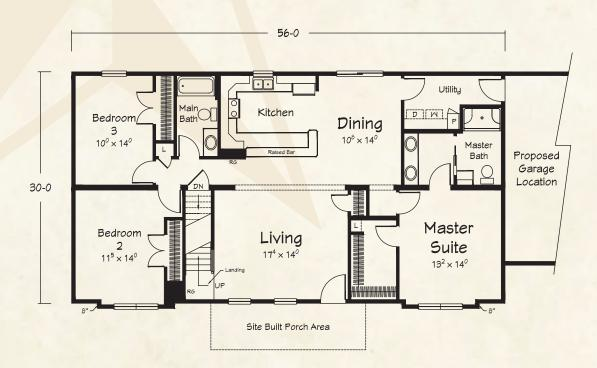


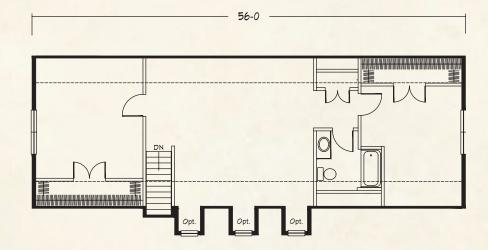
Shown with site built porch

SMITHVILLE II

1675 sq. ft. Living Area

- 3 Bedrooms
- 2 Baths





SMITHVILLE II





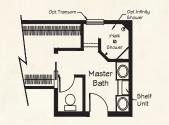
The JAMES ISLAND II

CAPE COD PLAN

Classically styled large Cape plan



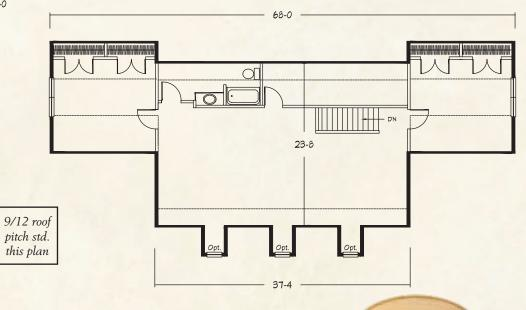




Optional Master Bath w/Infinity Shower and Custom Cabinetry

JAMES ISLAND II

1412 sq. ft. Proposed Upper Level (Approx.)



JAMES ISLAND II

2149 sq. ft. Living Area

- 2 Bedrooms
- 2½ Baths





The BRIGHTON II

CAPE COD PLAN

Great plan for rear facing views



BRIGHTON II

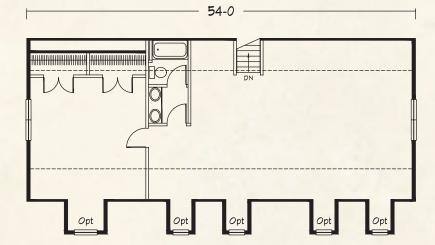
2200 sq. ft. First Floor Living Area

- 3 Bedrooms
- 2½ Baths





Shown with site built porch



BRIGHTON II

1224 sq. ft. Proposed Upper Level (Approx.)

9/12 roof pitch std. this plan





The SHELTON CREEK II



CAPE COD PLAN

Open plan with gourmet kitchen and spa-like master bath



Shown with site built porch



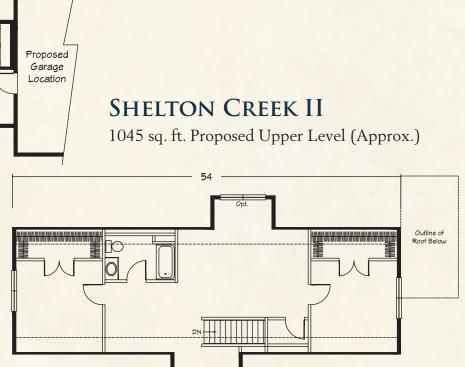
Optional Master Bath w/Infinity Shower and Custom Cabinetry



SHELTON CREEK II

1749 sq. ft. Living Area

- 1 Bedroom
- 11/2 Baths

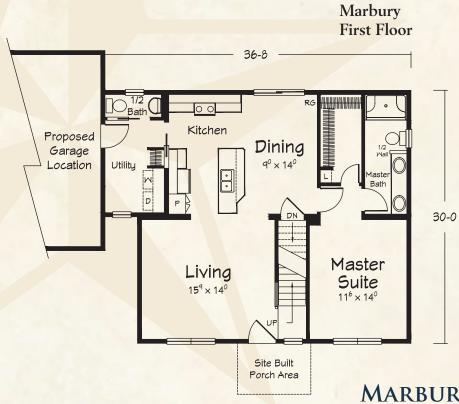




The MARBURY TWO STORY PLAN

#

Village style two story plan





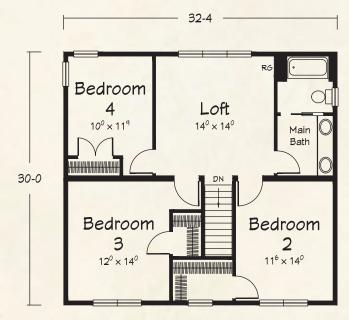
1033 sq. ft. First Floor Living Area 967 sq. ft. Second Floor Living Area 2000 sq. ft. Total

- 4 Bedrooms
- 2½ Baths



Shown with site built porch

Marbury **Second Floor**



TWO STORY PLAN

Petite Colonial





Shown with site built porch

Jasmine II AD Second Floor

Home Office Master $10^{\circ} \times 10^{\circ}$ Suite $12^4 \times 14^0$ 30-0 Bedroom Bedroom $10^{8} \times 12^{5}$ 129 × 110

34-0

JASMINE II AD

1032 sq. ft. First Floor Living Area 1032 sq. ft. Second Floor Living Area 2064 sq. ft. Total

- 3 Bedrooms
- 2½ Baths

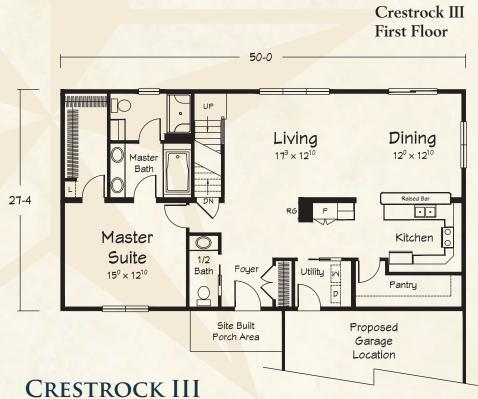


The CRESTROCK III



TWO STORY PLAN

Roomy front garage plan for smaller sites



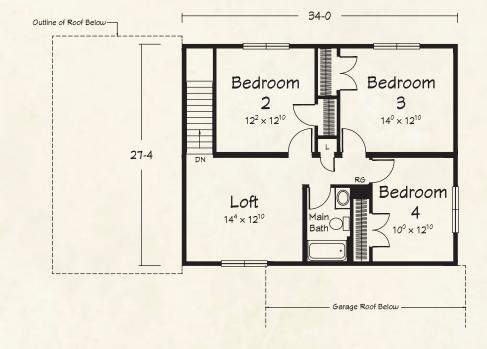
1367 sq. ft. First Floor Living Area 929 sq. ft. Second Floor Living Area

2296 sq. ft. Total

- 4 Bedrooms
- 2½ Baths



Crestrock III Second Floor



TWO STORY PLAN

Two story charmer with integral dormers

Franklin First Floor



Shown with site built porch



56-0

FRANKLIN

1565 sq. ft. First Floor Living Area

980 sq. ft. Second Floor Living Area

2545 sq. ft. Total

Plus 328 sq. ft. Bonus Area

- 3 Bedrooms
- 21/2 Baths



CUSTOM HOMES



The SOMERTON II



TWO STORY PLAN

Open living areas and great for rear facing views



Somerton II First Floor

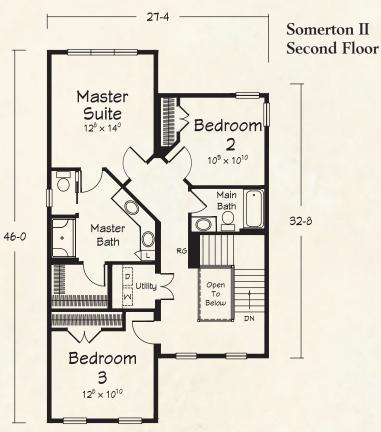
SOMERTON II

1075 sq. ft. First Floor Living Area 1075 sq. ft. Second Floor Living Area 2150 sq. ft. Total

- 3 Bedrooms
- 2½ Baths



Shown with site built porch

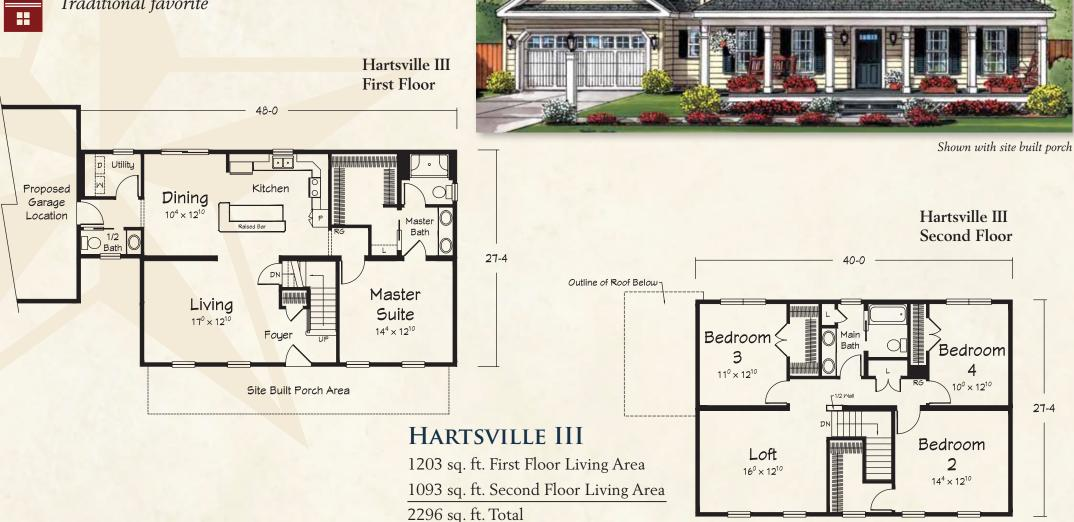




The HARTSVILLE III TWO STORY PLAN

-

Traditional favorite



- 4 Bedrooms
- 2½ Baths





The BROCKTON II TWO STORY PLAN

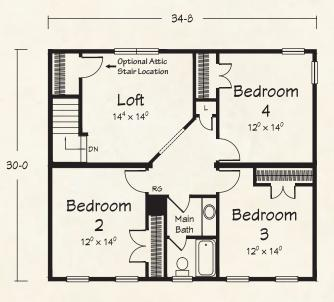


First floor master suite and home office

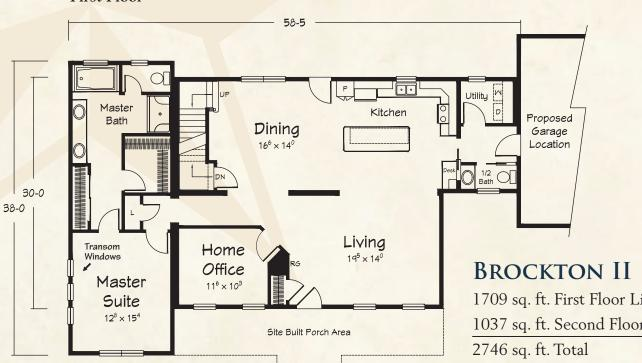


Shown with site built porch

Brockton II Second Floor



Brockton II First Floor



1709 sq. ft. First Floor Living Area 1037 sq. ft. Second Floor Living Area

- 4 Bedrooms
- 2½ Baths



The DRUMMER BOY II

TWO STORY PLAN

-

Impressive exterior – great family plan

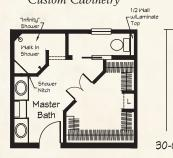


Shown with site built porch

Drummer Boy II First Floor



Optional Master Bath w/Infinity Shower and Custom Cabinetry

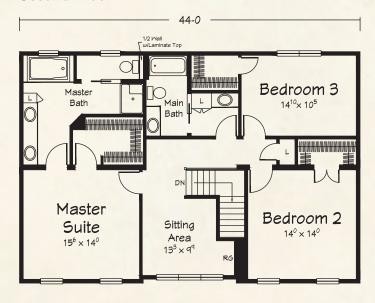


DRUMMER BOY II

1400 sq. ft. First Floor Living Area 1310 sq. ft. Second Floor Living Area 2710 sq. ft. Total

- 3 Bedrooms
- 21/2 Baths

Drummer Boy II Second Floor





The ADRIENNE II TWO STORY PLAN


#

Large center-hall Colonial with first floor master suite

Adrienne II



Shown with site built porch

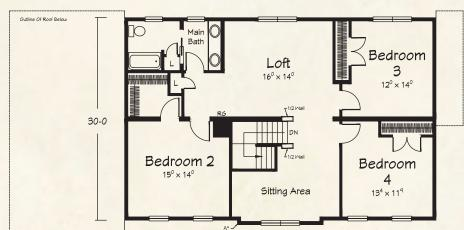


Optional Master Bath

First Floor



Adrienne II Second Floor



46-0

• 4 Bedrooms

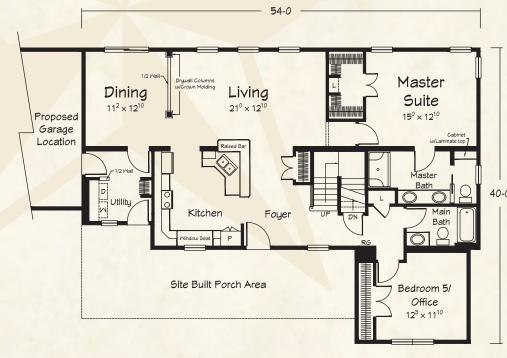
3320 sq. ft. Total

• 2½ Baths

TWO STORY PLAN

Classic farmhouse styling

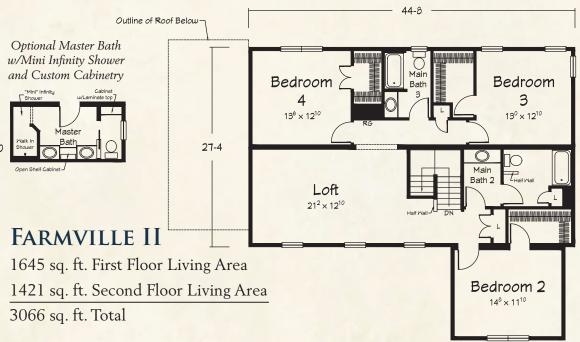
Farmville II First Floor





Farmville II Second Floor

Shown with site built porch



- 4-5 Bedrooms
- 4 Baths

Ritz-Craft CUSTOM HOMES



Choose your master suite!







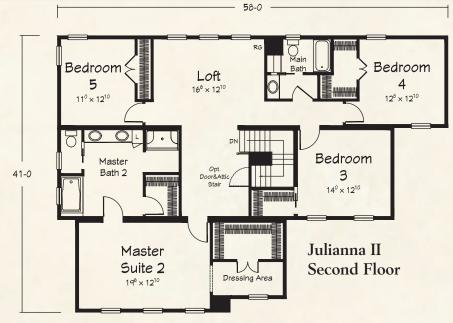
Optional Master Bath w/Infinity Shower and Custom Cabinetry 1840 sq. ft. First Floor Living Area

1890 sq. ft. Second Floor Living Area

3730 sq. ft. Total

- 5 Bedrooms
- 3½ Baths







Optional Master Bath w/Infinity Shower and Custom Cabinetry

ABOUT RITZ-CRAFT CUSTOM HOMES

Founded in 1954, and still family owned and operated, Ritz-Craft specializes in "system built homes" that are custom built off-site in one of five climate controlled facilities. The components are then transported to the site, installed on the foundation and completed by your selected Ritz-Craft builder.

Ritz-Craft home plans offer wide variety and are designed to embrace each region's architecture while offering many aesthetically pleasing and functional features. Building your new home with Ritz-Craft's custom designed modules offers many advantages over conventional "stick by stick" site assembly. Our precision construction methods take place under roof in well lighted, climate controlled and efficient workstations that allow high quality and high efficiency. In fact, our quality assurance process includes code compliance inspections by a state licensed third party agency and over twenty-five key inspection checkpoints monitored by our in-house Quality Assurance Team. Ritz-Craft also utilizes many Green Friendly materials and processes to save energy, recycle materials, and to manage waste in an environmentally responsible manner.

When you choose Ritz-Craft, you're selecting an experienced company with a commitment to quality and to the future. We have grown from a modest one-plant operation into a thriving enterprise with over one million square feet of climate controlled production space in five

modern, highly mechanized plants. Some people ask if our homes are built as well as a site built home....and our proud reply is "yes, --- as well, and in many respects, better." We say that with confidence knowing our process simply cannot be matched with in-field home building methods.

We're proud of our custom built single story, Cape Cod style, and two story homes and we sincerely thank you for considering Ritz-Craft for your next home.



Paul D. John, President/CEO Eric John, Vice President













RITZ-CRAFT FAMILY OF COMPANIES

Our family of companies also includes Ritz-Trans, Legacy Crafted Cabinets and Legacy Building Products.



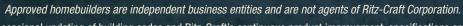






YOUR APPROVED RITZ-CRAFT HOMEBUILDER:





Due to occasional updating of building codes and Ritz-Craft's continuous product improvement, specifications are subject to change without prior notification. Be sure to request a copy of current specifications from your selected homebuilder.

©2015 Ritz-Craft Corporation 0315



